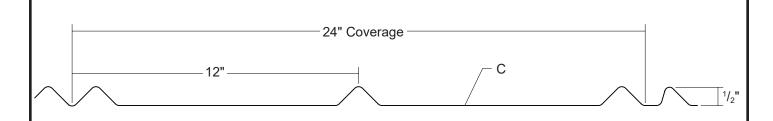
5V-CRIMP





ARCHITECTURAL RESIDENTIAL PANEL

EXPOSEDFASTENED

24" COVERAGE MINIMUM SLOPE 3:12

SOLID WOOD SUBSTRATE

PANEL OVERVIEW

- ► Finishes: MS Colorfast45® and Acrylic-Coated Galvalume®
- ► Corrosion Protection: AZ55 per ASTM A 792 for unpainted Galvalume® AZ50 per ASTM A 792 for painted Galvalume®

G90 per ASTM A 653 for Galvanized

- ► Gauges: 26 ga standard; 24 ga optional
- ▶ 24" panel coverage, ½" rib height
- ▶ Panel Length: Minimum: 5'; Maximum: 45' recommended
- ► Residential, 'V' rib roof system
- ► Minimum roof slope: 3:12
- ► Applies over plywood with minimum 30# felt underlayment

Telt underlayment

TESTING AND APPROVALS

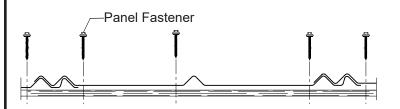
- ▶ UL 2218 Impact Resistance Class 4
- ▶ UL 790 Fire Resistance Rating Class A, per building code
- ▶ UL 263 Fire Resistance Rating per assembly
- ▶ UL 580 Uplift Resistance Class 90 Constructions: #579 and #453
- ► Texas Windstorm Evaluation RC-160
- ▶ 2020 FBC Approvals FL14645.2, FL14645.3 and FL14645.4
- Miami-Dade County, Florida NOA 18-0313.02 expires 6/29/2023



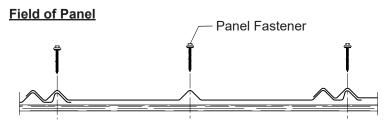
5V-CRIMP

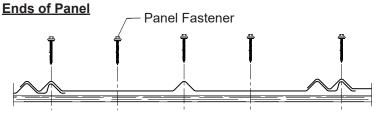
Condensed Technical Reference

FASTENING PATTERN



ALTERNATE FASTENING PATTERN





FASTENER INFORMATION

Overdriven fasteners will cause panel distortions.

Fasteners should extend 1/2" or more past the inside face of the support material.

Thick panels (ex. 18 ga) or supports (ex. 1/2" steel) may require predrilling of holes for screws.

Panel Fastener:

Attaching to Wood: #10-14 Wood Screw #10-14 XL Wood Screw

Trim Fastener:

1/4"-14 x 7/8" Stitch Screw 1/4"-14 x 7/8" XL Stitch Screw

SECTION PROPERTIES								ALLOWABLE UNIFORM LOADS, psf For various fastener spacings					
Ga	Width in	Yield ksi	Weight psf	Top In Compression Bottom In Compression			Outward Load						
				lxx	Sxx	lxx in⁴/ft	Sxx in³/ft	Outward Load					
				in ⁴ /ft	in³/ft			0.5'	1'	1.5'	2'	2.5'	3'
26	24	50	0.78	0.0025	0.0070	0.0015	0.0055	197	100	71	62	50	42
24	24	50	1.02	0.0030	0.0089	0.0020	0.0073	197	100	71	62	50	42

- 1. Theoretical section properties have been calculated per AISI 2016 'North American Specification for the Design of Cold-Formed Steel Structural Members'. Ixx and Sxx are effective section properties for deflection and bending.
- Allowable load is calculated in accordance with AISI 2016 specifications considering bending, shear, combined bending & shear and deflection. Allowable
 load does not address web crippling, fasteners, support material or load testing. Allowable load considers the three or more equal spans condition. Panel
 weight is not considered.
- 3. Deflection consideration is limited by a maximum deflection ratio of L/180 of span.
- 4. Allowable loads do not include a 1/3 stress increase for wind.

metal sales manufacturing corporation